

FB PHONE: 707-964-5379 FB FAX: 707-961-2427 pbs@mendocinocounty.org www.mendocinocounty.org/pbs

#### COUNTY OF MENDOCINO DEPARTMENT OF PLANNING AND BUILDING SERVICES 860 North Bush Street · Ukiah · California · 95482 120 WEST FIR STREET · FT. BRAGG · CALIFORNIA · 95437

August 23, 2021

#### PUBLIC NOTICE OF PENDING ACTION MENDOCINO HISTORICAL REVIEW BOARD PERMIT

The Mendocino Historical Review Board, at a special meeting to be held on Monday, September 13, 2021, at 2:00 p.m. or as soon thereafter as the item may be heard, will conduct a public hearing on the following project(s) at the time listed or as soon thereafter as the item may be heard. This meeting will be conducted virtually and not available for in person public participation (pursuant to State Executive Order N-29-20). In order to minimize the risk of exposure during this time of emergency, the public may participate digitally or via telecomment in meetings by sending comments to pbscommissions@mendocinocounty.org available for viewing on the Mendocino County YouTube https://www.youtube.com/MendocinoCountyVideo...

CASE#: MHRB 2021-0013 **DATE FILED:** 6/23/2021

**OWNER: ROBERT MAXON, GLOBE PROPERTIES** 

**APPLICANT: PARTNERS GALLERY LLC** 

**AGENT: PAMELA HAN** 

REQUEST: Mendocino Historical Review Board request to install a double-faced wood sign hanging perpendicular to the Beacon building front, and dangling from and hung below an existing sign. Sign colors are blue, black, white, and red. Sign copy to read "Partners Gallery." Note: the location is listed in the Mendocino Town Plan Appendix 1 as a Category I Historic

Structure, "Beacon Building."

**ENVIRONMENTAL DETERMINATION:** Categorically Exempt LOCATION: 45062 Ukiah St, Mendocino; APN 119-233-09.

**SUPERVISORIAL DISTRICT: 5 STAFF PLANNER: MARK CLISER** 

The staff report and notice will be available 10 days before hearing on the Department of Planning and Building Services website at: https://www.mendocinocounty.org/government/planning-buildingservices/meeting-agendas/mendocino-historic-review-board.

As you are an adjacent property owner and/or interested party, your comments are invited. Written comments should be submitted by mail to the Department of Planning and Building Services Commission Staff, at 860 North Bush Street, Ukiah, or 120 West Fir Street, Fort Bragg, California. In order to minimize the risk of exposure during this time of emergency, the public may participate digitally in meetings by sending comments to pbscommissions@mendocinocounty.org by September 12, 2021 or orally via telecomment in lieu of personal attendance. All correspondence should contain reference to the above noted case number. All public comment will be made available to the Board, staff, and the general public as they are received and processed by staff, and can be viewed as attachments to this meeting agenda at https://www.mendocinocounty.org/government/planning-building-services/meeting-agendas/mendocinohistoric-review-board.

To submit public comments via telecomment, a request form must be received by 7:00 a.m. the morning of The telecomment form found https://www.mendocinocounty.org/government/planning-building-services/meeting-agendas.

The decision of the Mendocino Historical Review Board shall be final unless a written appeal is submitted to the Board of Supervisors with a filing fee within 10 calendar days thereafter. If appealed, the decision of the Board of Supervisors to approve the project shall be final. If you would like to be notified of the Mendocino Historical Review Board action, please submit a written request to this office.

If you challenge the above case in court, you may be limited to raising only those issues described in this notice or that you or someone else raised at the public hearing, or in written correspondence delivered to the Mendocino Historical Review Board Secretary at or prior to, the public hearing.

AMERICANS WITH DISABILITIES ACT (ADA) COMPLIANCE. Mendocino County complies with ADA requirements and upon request, will attempt to reasonably accommodate individuals with disabilities by making meeting material available in appropriate alternate formats (pursuant to Government Code Section 54953.2). Anyone requiring reasonable accommodation to participate in the meeting should contact the Department of Planning and Building Services by calling (707) 234-6650 or (707) 964-5379 at least five days prior to the meeting.

Additional information regarding the above noted case may be obtained by calling the Planning and Building Services Department at 964-5379, Monday through Friday.

IGNACIO GONZALEZ, Interim Director of Planning and Building Services



#### MENDOCINO HISTORICAL REVIEW BOARD STAFF REPORT

MHRB\_2021-0013 SEPTEMBER 13, 2021

OWNER ROBERT MAXON, GLOBE PROPERTIES

PO BOX 952

EUREKA, CA 95502

APPLICANT: PARTNERS GALLERY LLC

PO BOX 1809 MENDOCINO, CA

AGENT: PAMELA HAN

PO BOX 245 MENDOCINO, CA

PROJECT DESCRIPTION: Mendocino Historical Review Board request to install a

double-faced wood sign hanging perpendicular to the Beacon building front, and dangling from and hung below an existing sign. Sign colors are blue, black, white, and red. Sign copy to read "Partners Gallery." Note: the location is listed in the Mendocino Town Plan Appendix 1 as a Category I Historic Structure, "Beacon

Building."

STREET ADDRESS: 45062 Ukiah St, Mendocino; APN 119-233-09.

PARCEL SIZE: 12,197± square-feet

**ENVIRONMENTAL DETERMINATION:** Class 11 categorical exemption for accessory structures

such as on-premise signs. Categorically Exempt

HISTORIC STRUCTURES: On Site: Category I - Beacon Building

North: Non-Historic

South: Category IIa - Rego House APN 119-233-01

East: Non-Historic

West: Category I – Beacon Building APN 119-233-08

**PAST MHRB PERMITS:** 86-35, 89-39, 90-18, 90-19, 91-34, 93-03, 93-09, 94-29, 94-35, 96-25, 97-14, 98-27, 00-52, 2006-12, 2006-19, 2007-02, 2007-23, 2015-03, and 2015-0020.

**HISTORIC ORDINANCE STANDARDS:** The Mendocino Historical Preservation District Ordinance provides standards for the MHRB to consider when reviewing applications. Relative to this application, the following issues are raised and should be addressed:

Building Size, Height, Proportions and Form Relationship of Building Masses and Open Spaces

Relationship to Surrounding Structures

Materials and Textures

Architectural Details and Style

Facade Treatment

Proportions of Windows and Doors

Landscaping

Roof Shape

- ✓ Color(s)
- ✓ Sign Size
- ✓ Number of Signs
- ✓ Placement/Location

Lighting

Paving/Grading

**APPLICABLE SECTIONS OF MENDOCINO TOWN ZONING CODE**: Chapter 20.712.015 *Sign Standards*, Section 20.760.050 *Standards*, and Section 20.760.030(F).

APPLICABLE SECTIONS OF MHRB GUIDELINES: Signs, page 10.

**APPLICANT'S STATEMENT:** "Replace previously approved Honey & Ro sign with Partner's Gallery sign. Same dimensions and placement as previous sign hanging from the Mendocino Beacon sign. Painted wood and two sided."

**RECOMMENDED FINDINGS:** The Review Board shall not approve or conditionally approve any application for proposed work unless it affirmatively makes the following findings:

- (a) The exterior appearance and design of the proposed sign is in harmony with the exterior appearance and design of the existing structures within the District and with that of existing subject structure; and
- (b) The appearance of the proposed sign will not detract from the appearance of other property within the District.

#### **RECOMMENDED CONDITIONS:**

- 1. This action shall become final and effective on the 11<sup>th</sup> day following the decision unless an appeal is filed pursuant to Section 20.760.072 of the Mendocino County Code. The permit shall expire and become null and void at the expiration of two years after the effective date except where construction and or use of the property in reliance on such permit has been completed prior to its expiration.
- The application along with supplemental exhibits and related material shall be considered elements of this permit, and compliance therewith is mandatory.
- 3. This permit shall be subject to the securing of all necessary permits for the proposed development from County, State and Federal agencies having jurisdiction. The applicant shall secure all required building permits for the proposed project as required by the Building Inspection Division.
- 4. This permit shall be subject to revocation or modification upon a finding of any one (1) or more of the following:
  - a. That such permit was obtained or extended by fraud.
  - b. That one or more of the conditions upon which such permit was granted have been violated.
  - c. A final judgment of a court of competent jurisdiction has declared one (1) or more conditions to be void or ineffective, or has enjoined or otherwise prohibited the enforcement or operation of one (1) or more such conditions.
- 5. This permit for this sign is valid only for as long as this business is conducted at this location. The Review Board reserves the right to consider all aspects of any future changes to the sign, including size.
- 6. A sign copy exemption, pursuant with MCC Sec. 20.760.040(H), can be applied once to the subsequent business at this location.
- Sign copy shall not include telephone numbers, web addresses, references to social medial, or other similar information

The Review Board's action and this permit will not be final and effective and work may not commence on the project until after a ten day appeal period has ended. You will be notified if a timely appeal is filed.

Appeal Fee: \$1,616.00 (Check payable to County of Mendocino).

Appeal Period: Appeals must be received within 10 days of Review Board Action.

#### **ATTACHMENTS:**

A. Application MHRB 2021-0013B. APN: 119-233-08 (Severko)

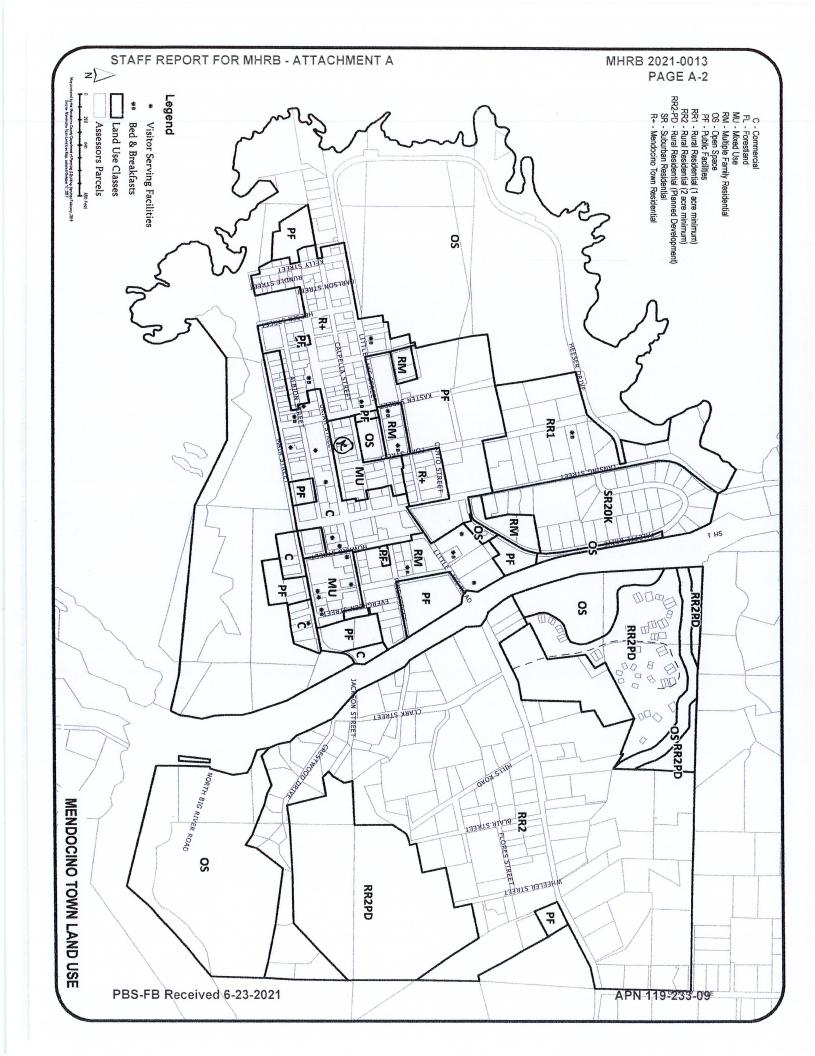
# COUNTY OF MENDOCINO DEPT. OF PLANNING & BUILDING SERVICES

120 WEST FIR STREET FORT BRAGG, CA 95437 Telephone: 707-964-5379 Fax: 707-961-2427

Case No(s)	MHRB-2021-0013
Date Filed	6 23 2
Fee \$	\$ 718.78
Receipt No.	PRJ-042939
Received by	Tia Sar

Office Use Only

MHRB APPLICATION FORM					
Name of Applicant	Name of Pr	operty Owner(s)	Name of Agent		
PARTNER'S Gallery	6/0be	rt Maxon Properties	Pamela Hahn		
Mailing Address BOX 1809.	Mailing Add	ress BOX,95	2 Mailing Address		
Mendocino	EURK	1901 CA 502-0952	BOX246. Mendocino		
Telephone Number	Telephone I		Telephone Number		
707 328 7597	7079	199 8339	7073287597		
Assessor's Parcel Number(s) $119 - 233 - 0$	9				
Parcel Size		Street Address of Proje			
Square Feet  45062 Ukváh & t. Mendocino					
TYPE OF DEVELOPMENT (Check appropriate boxes)					
Demolition. Please indicate t	the type and	extent of demolition.	(see next page)		
☐ Construction of a structure.					
☐ Addition to a structure.					
☐ Alteration of exterior of structure.					
Construction, installation, relocation or alteration of outdoor advertising sign.					
Outdoor lighting.					
☐ Walkways, driveways, parking areas, and grading.					
Exterior painting of a structure.					
Other.					
Outlot.					





43197 Road 409 Mendocino

fone.. 707-964-0608



rick@mendosign.com cont. lic.527921



Replace previously approved Honey and Ro sign with this sign. Same dimensions and placement as previous sign, hanging from the Mendocino Beacon sign, Painted wood and two sided.



This is an original unpublished drawing created by THE SIGN SHOP. It is submitted for your personal use in conjunction with a project being planned for you. It is not to be shown to anyone outside your organization, nor is it to be reproduced, copied, or exhibited in any fashion without expressed written permission from THE SIGN SHOP. Right to use designs for anything other than the subject sign is a violation of copyright laws.

The design rights are sold separately for other uses.

From: Carol carol@dominy.com @

Subject: Partners Gallery

Date: June 21, 2021 at 4:05 PM To: pdhahn@mcn.org

Hi, Pamela,

Karen McGrath asked me to send documentation of the Kelley House board decision on your sign.

Best Wishes for your new gallery, Carol Dominy



June 21, 2021

Pamela Hahn pdhahn@mcn.org

Board of Directors

Sarah Nathe President

Carol Cominy Vice President

tan Roth Treasurar

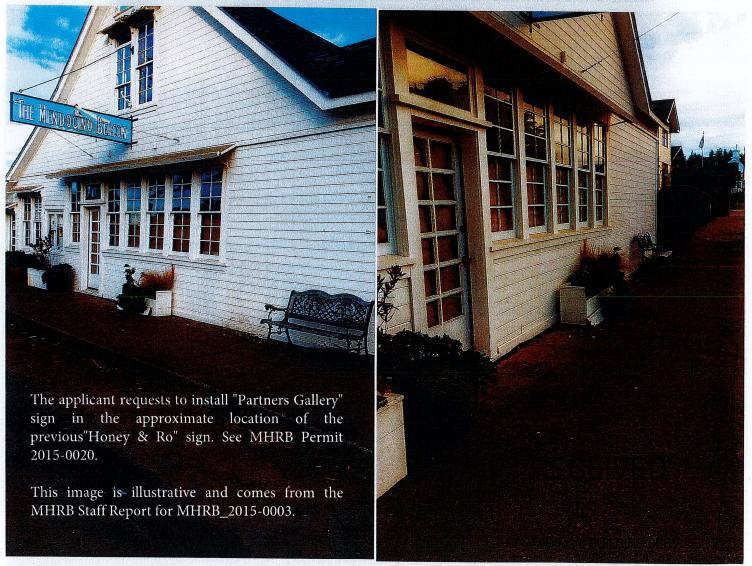
Magain Coddington South Board Member

Jane Tills Board Member Dear Pamela:

On June 17, 2021, the Kelley House Board of Directors reviewed the images you provided for the Partners Gallery sign and had no objections, pursuant to the Facade Easement we hold in perpetuity on the south elevation of the historic Beacon Building.

Best,

**Carol Dominy** 



BEACON BUILDING, 1872 45064 Ukiah Street

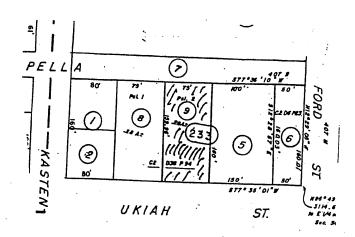
This building was surveyed by Stebbins/Bear dba MHR Inc., In May, 1976.

Wm. Heeser built this building following the disastrous fire of 1870, which destroyed his store business building on Heeser St. at Main Street

It originally was a bank building, housing the Mendocino Bank of Commerce and the bank of Mendocino

The first Mendocino newspaper was the Mendocino Dispatch, published by Matt Lynch from the 1860's until 1873, when he moved to Ukiah. He was followed by M. J. C. Galvin who launched the "West Coast Star" in 1874. In 1877, Galvin sold out to Wm. Heeser, and the first Mendocino Beacon was issued Oct. 6, 1877, and has been a weekly publication continuously since that time, with never an issue missed.

Sverko, March 22, 1999 APN: 119-233-09 MHR: #62, Landmark No. I 119-233-08 is a vacant lot



Oct. 6, 1877, Heeser added to the building on the west side.

Nov. 20, 1909, the Beacon and express office building has been raised and a new foundation placed under it. L Fred Smith is also laying a cement walk in front of the building this week.

Wm. Heeser son, August Heeser inherited the business and property in 1906, and operated it until his death in 1966. It was sold by his heir, Alfred A. Nichols in June 1976 to Biage Quattrocchi, who moved the publishing office to the west side of the building and operated an antique store in the main building.

119-233-09 con't

Quattrocchi, Dec. 28, 1976 dedicated the front facade conservation easement to Mendocino Historical Research, Inc. in perpetuity, recorded Dec. 30, 1976, Bk 1069, Pg 525, #37349.

In November 1972, a building permit was issued for remodeling, \$3,000.

The newspaper itself was acquired by Mendocino Publishing Company who later sold to Donrey Publications, who currently own the Fort Bragg Advocate News, the Ukiah Daily Journal and the Mendocino Beacon.

4/4/1977, Biage Quattrocchi appl to MHRB to add eleven skylights and construct a balcony deck at the rear of the building (north side). App'd.

December, 1976, Don & Lee Burleson moved their art gallery into the east side of the building. In 1981, a foyer addition to the east side for the gallery, accessed by brick patio was presented.

The Main Center commercial space of this building houses an old and historic walk in vault undoubtedly put in by Wm. Heeser before the turn of this century and while it was being used as a bank, which should be historically protected by all future owners.

An office was also created in the upstairs, currently the office of Alan Cone.

Since the death of Don Bruce, 1997, I don't know who the current owners are, or if it is still Beacon Assoc's.

The Beacon building has housed various businesses since 1977.

TOWN OF MENDOCINO, Facade architectural easements granted to Mendocino Historical Research, Inc.

- #1: Beacon Building 1872 APN: 119-233-09 45064 Ukiah Street Front, south facing, facade granted to Mendocino Historical Research, Dec. 28, 1976 by Biage & June T. Quattrocchi Recorded by County Recorder, Dec. 30, 1976, Book 1069, pg 525, #37349.

  Facade easement granted in perpetuity.
- #2: replaced by #3.
- #3: Jarvis-Nichols Building, c1871, 45080 Main Street
  APN: 119-238-01

  "all portions and facades of the Jarvis-Nichols Building
  fronting upon Main Street, Mendocino" (south facing facade)
  granted by Lois B. & Robert L. Raymond, in perpetuity to
  Mendocino Historical Research, Inc., Sept. 13, 1978 and
  recorded by County Recorder, Dec. 8, 1978, Book 1183,
  page 741, #25933.
- #4: Cavanaugh House, c 1860, 44801 Main Street APN: 119-250-29

  North and west facades granted to Mendocino Historical
  Research, Inc., for thirty years from Dec. 3, 1979, by
  Gary F. & Lana Ojendyk ... and re corded by County
  Recorder, Dec. 10, 1979, Book 1240, Page 64, #22593.
- #5: MacCallum House, 1882/1908 45020 Albion St. APN: 119-236-10 "frontal portion of the building" granted by William J. Norris and Susan Norris, in perpetuity, on Jan. 3, 1980 and recorded by County Recorder on Jan. 11, 1980, Book 1243, page 518, #603.
- #6: Red Baptist Church Building, 1897, 45015 Ukiah St. APN 119-236-11 "frontal portion of the building" granted by William F. Norris and Susan J. Norris Jan. 3, 1980, and recorded by County Recorder Jan. 11, 1980, Bood 1243, pg 521 #604. "in perpetuity"

Town of Mendocino, Facade architectural easements granted to Mendocino Historical Research, Inc. page two - Jan. 30, 1986

- #7: Bettencourt House, c1887 45320 Ukiah St. APN: 119-215-01 "all facades of the outbuilding located on the property" granted by Jason Trent & Carol Trent, in perpetuity, to Mendocino Historical Research, Inc., Dec. 23, 1980 and recorded in county records Dec. 26, 1980, Book 1287, page 433, #19983. "Outbuilding" described as a tank house and underlying workshop.
- #8: Gregory House, 1875, 45132 Ukiah St. APN: 119-232-06

  "frontal facade of the building" granted by J. Julian
  Bartee and Marie L. Bartee, in perpetuity to Mendocino
  Historical Research, Inc.. on Sept. 15, 1981 and
  recorded in County records: Book 1324, pg 477, Oct. 1, 1981,
  #15160.

#### State of California — The Resources Agency DEPARTMENT OF PARKS AND RECREATION

#### DEPARTMENT OF PARKS AND RECREATION

1. County MHRB 2021-0013		
PAGE B-5 Site Next to State Wary 1976		
(State Lies Only)		

HISTORIC RESOURCES INVENTORY  Site   (State Use Only)
Common Name Mendocino Beacon
Location 45066 Ukiah St.
Date of Inventory June 1975
Status: Occupied Preservation Work in Progress
Accessible to Public: Yes, Restricted Yes, Unrestricted Not Accessible to Public
Owner of Property: Name F.A. Nichols Address PC Box 605  City Mendocisto State CA Zip 95460 Phone 937-5814
Approximate Acreage 1 + acre or Approximate Lot Size
Representation in existing historic or prehistoric survey (see instructions): Yes No Unknown Name of Survey Microcomo Historical Research, Jun.
Depository for Records: Name Mendocine Historical Research Inc.  Address PO BOX 922 City Mendocine State CA Unknown
Representation on current Historic Landmark Registery programs: Yes No Unknown Which Program
Description (multiple choice): Altered Unaltered /Condition: Excellent Good Fair  Deteriorated Ruins Unexposed (archeological site)
Briefly describe the present and original physical appearance of site or structure and note any major alterations:
Atructure with a nother unique tologgen slike rook The building was first used as a lank, the bank's voult is still in the building the building has not been significantly altered since its construction
Event of Historical Importance: None V Local State National Describe briefly (see instructions for architectural exceptions):
Person of historical importance: Name William Heeser  Local V State National Unknown None
Statement of Significance: In 1870 William Heeser, and others, organithe Bank of Mendorino and constructed the Beacon building to house it. In 1877 William Heeser established The Mendorino Beacon and used the Atmeture for the newspaper office and presse The Meuspaper office and presse The Meuspaper has been published hore for 98 years of
Documents and Books (bibliography): Records in files of the Microscope Historical Research, Suc.
Photographs included of site or structure: Yes No (see instructions)

	M	HRB 2021-0013						
		PAGE B-6						1
27. County	1.2	28. Site	3	4	5	6	_	
	(State (	Jse Only)						

#### HISTORIC RESOURCES INVENTORY Key Information

This page of the form is designed for computer programming of key information. There will be some duplication of material from the first page.

29. Historic Name	MENDOCI MC	BEACON 17 18 19 20 21 22 23 24 25 26 27 28 29 30 31
30. City, town or rural postal area	MENDOCI NO 32 33 34 35 30 37 38 39 40 4	Card Number 80
31. Street or rural address	45066 UKI	4 H S T
32. Public Ownership (Agency)	8 9 10 11 12 13 14 15 16 9 Site Object	33. Private Ownership Structure
34. Item of Interest	29 3C	21
	29 30	
Historic P	rehistoric	36. Period Month Year Month Year to 7 1 9 7 5 40 41 42 43 44 45
Numbers 37 – 39 are for State Use	e Only.	
37. Geographic Coordinates	Latitud  A6 47  Hispanic American	de Longitude  48 49 50 51 52 53 54
38. Era 56	57 58	Card Number 80
39. Interpretation		
	15 16 17 18 19 20 21 22 23	Subtheme  24 25 26 27 28 29 30 31 32 33 34 35 36 37 38 39
	nent 47 48 49 50 51 52 53 54 55	Subelement  56 57 58 59 60 61 62 63 64 65 66 67 68 69 70 71
REF: E. Sverko Marc	٠	Card Number APN 119-233-09

#### HISTORIC RESOURCES INVENTORY Architectural Supplement

MHRB 2021-0013

PAGE B-7

1 2 3 4 5 6 7 8 9

County Site Card No.

(State Use Only)

Mark the answer sheet for this section in the same way that you marked answers to questions 29 – 36, placing one number per block. As this section will be computerized for storage and retrieval of information, please make your numbers clear and legible. Disregard the small numbers under each answer bracket; they are for keypunch reference.

40. Placement  41. Plan  42. Stories  43. Basement  44. Foundation  45. Exterior Walls - Wood  46. Exterior Walls - Stone  47. Exterior Walls - More Farth  68. Window Panes - Upper or Lake From Panes - Cover or Lake From Panes  48. Exterior Walls - More Farth  69. Window Panes - Lower or Lake From Panes  46. Exterior Walls - Stone  47. Exterior Walls - More Farth  69. Window Panes - Lower or Lake From Panes  48. Exterior Walls - More Farth  69. Window Panes - Lower or Lake From Panes  48. Exterior Walls - More Farth  69. Window Panes - Lower or Lake From Panes  60. Exterior Walls - More Farth  60. Exterior Walls - Brick, Composition, Tile  49. Exterior Walls - Brick, Composition, Tile  49. Exterior Walls - More Farth  69. Window Panes - Lower or Lake From Panes  60. Exterior Walls - More Farth  61. Exterior Walls - More Farth  62. Exterior Walls - More Farth  63. Wall Design  64. Window Farth  65. Exterior Walls - More Farth  66. Chimney  67. Alain Door Farth  68. Main Door Farth  68. Porch Supports  68. Porch Supports  68. Porch Supports  69. Ornamentation  69. Ornamentation  69. Ornamentation  60. Property Features  60. Property Features  60. Property Features  60. Pr		legible. Disregard the small	'I numbers under each answer bracket;	they a	re for keypunch reference.	·
42. Stories  43. Basement  44. Foundation  45. Exterior Walls - Wood  46. Exterior Walls - Mode  47. Exterior Walls - Adobe, Other Earth  48. Exterior Walls - Adobe, Other Earth  49. Exterior Walls - Coursing  40. Exterior Walls - Coursing  50. Exterior Walls - Coursing  51. Exterior Walls - Coursing  51. Exterior Walls - Coursing  52. Exterior Shaething  53. Wall Design  54. Roof Shape  55. Roof Material  56. Chimneys  57. Chimney Material  58. Dormer Shape  60. Roof Trim - Gable End  61. Roof Trim - Special  Features  60. Roof Trim - Special  Features  60. Roof Trim - Special  Features  61. Window Top  Surrounding Detail  63. Window Panes - Upper or cleft in the surrounding Detail  64. Window Panes - Lower or right in the surrounding Detail  65. Window Top  Surrounding Detail  66. Window Top  Surrounding Detail  67. Porch Supports  68. Window Panes - Upper or cleft in the surrounding Detail  69. Property Features  69. Property Features  60. Property			1011	67.	Window Division	0141
42. Stories  43. Basement  44. Foundation  45. Exterior Walls - Wood  46. Exterior Walls - Mode  47. Exterior Walls - Adobe, Other Earth  48. Exterior Walls - Adobe, Other Earth  49. Exterior Walls - Coursing  40. Exterior Walls - Coursing  50. Exterior Walls - Coursing  51. Exterior Walls - Coursing  51. Exterior Walls - Coursing  52. Exterior Shaething  53. Wall Design  54. Roof Shape  55. Roof Material  56. Chimneys  57. Chimney Material  58. Dormer Shape  60. Roof Trim - Gable End  61. Roof Trim - Special  Features  60. Roof Trim - Special  Features  60. Roof Trim - Special  Features  61. Window Top  Surrounding Detail  63. Window Panes - Upper or cleft in the surrounding Detail  64. Window Panes - Lower or right in the surrounding Detail  65. Window Top  Surrounding Detail  66. Window Top  Surrounding Detail  67. Porch Supports  68. Window Panes - Upper or cleft in the surrounding Detail  69. Property Features  69. Property Features  60. Property	41.	. Plan	02	68.	Window Movement	1 <u>6</u> 131
43. Basement  44. Foundation  45. Exterior Walls - Wood  46. Exterior Walls - Stone  47. Exterior Walls - Stone  48. Exterior Walls - Stone  49. Exterior Walls - Counsing  50. Exterior Sheathing  51. Exterior Sheathing  52. Exterior Sheathing  53. Wall Design  54. Roof Shape  55. Roof Material  56. Chimneys  57. Chimney Material  58. Dormer Shape  59. Roof Trim - Eaves  60. Roof Trim - Eaves  60. Roof Trim - Special Features  61. Exterior Sheape  62. Window Location  63. Window Shape  64. Window Top  65. Window Shape  66. Window Shapes  77. Special Window Shapes  78. Main Door Cocation  78. Main Door Top  88. Additional Building  69. Window Top  89. Ornamentation  60. Window Top  60. Window Shape	42.	. Stories	·= · · ·	69A.		
44. Foundation  45. Exterior Walls - Wood  46. Exterior Walls - Stone  47. Exterior Walls - Adobe, Other Earth  48. Exterior Walls - Adobe, Other Earth  49. Exterior Walls - Counsing  50. Exterior Walls - Counsing  51. Exterior Walls - Counsing  52. Exterior Walls - Counsing  53. Wall Design  54. Roof Shape  55. Roof Material  55. Roof Material  56. Chimneys  57. Chimney Material  58. Dormer Shape  59. Roof Trim - Eaves  60. Roof Trim - Sable End  61. Roof Trim - Special  62. Window Location  63. Window Opening Shape  64. Window Top  65. Window Opening Shape  65. Window Opening Shape  64. Window Top  65. Window Opening Shape  65. Window Shape  66. Window Shape  77. Description Trim - Special  67. Porch Height  78. Additional Building  78. Additional Buildi	43	. Basement		69B.		
46. Exterior Walls - Stone 47. Exterior Walls - Adobe, Other Earth  48. Exterior Walls - Brick, Composition, Tile  49. Exterior Walls - Coursing  50. Exterior Walls - Concrete 51. Exterior Walls - Concrete 51. Exterior Walls - Concrete 52. Exterior Walls - Concrete 53. Exterior Walls - Concrete 54. Roof Shape  55. Roof Material  55. Roof Material  66. Chimneys  57. Chimney Material  68. Dormer Shape  58. Dormer Shape  59. Roof Trim - Eaves  60. Roof Trim - Special Features  60. Roof Trim - Gable End  61. Roof Trim - Special Features  62. Window Doening Shape  63. Window Opening Shape  64. Window Sides  65. Window Sides  66. Window Sides  67. Ormamentation  67. Property Features	44	. Foundation		70.	Special Window Shapes	20 21, 1 22 23, 1 24 25, 26 27
48. Exterior Walls - Adobe, Other Earth  48. Exterior Walls - Brick, Composition, Tile  49. Exterior Walls - Coursing  50. Exterior Walls - Concrete  51. Exterior Walls - Metal, Glass  62. Exterior Walls - Metal, Glass  52. Exterior Walls - Metal, Glass  53. Wall Design  54. Roof Shape  55. Roof Material  56. Chimneys  67. Chimney Material  68. Dormer Shape  69. Roof Trim - Special Features  60. Roof Trim - Gable End  61. Roof Trim - Special Features  62. Window Doening Shape  64. Window Opening Shape  64. Window Sides  65. Window Sides  66. Window Sides  67. Open Features  68. Window Sides  69. Ornamentation  68. Window Sides  69. Ornamentation  68. Window Sides  69. Ornamentation  69. Property Features  69. Ornamentation  60. Property Features  60. Window Sides  60. Property Features	45	. Exterior Walls - Wood	167, 122 23, 1425, 1425	71.	Special Window Types	
## Additional Door Opening ## Additional Building   Port			28 29 , 30 31 , 32 33 , 34 35	72.	Main Door Location	36 37
49. Exterior Walls - Coursing  50. Exterior Walls - Concrete  51. Exterior Walls - Metal, Glass  Gard 5  52. Exterior Sheathing  53. Wall Design  54. Roof Shape  55. Roof Material  56. Chimneys  57. Chimney Material  58. Dormer Shape  59. Roof Trim - Eaves  60. Roof Trim - Special Features  60. Roof Trim - Special Features  61. Roof Strim - Special Features  62. Window Opening Shape  63. Window Opening Shape  64. Window Opening Shape  65. Window Sides  65. Window Sides  66. Window Sides  67. Chimney Sides  66. Window Sides  67. Porch Height  68. Window Sides  68. Window Sides  69. Window Sides  60. Property Features  60.	47		£11, , , , , , , , , , , , , , , , , , ,	<b>7</b> 3.	Main Door Opening	<u>013</u> 1
50. Exterior Walls - Concrete  51. Exterior Walls - Metal, Glass  Card 5  52. Exterior Sheathing  53. Wall Design  54. Roof Shape  55. Roof Material  56. Chimneys  57. Chimney Material  58. Dormer Shape  59. Roof Trim - Gable End  61. Roof Trim - Gable End  61. Roof Trim - Special  Features  62. Window Opening Shape  63. Window Opening Shape  64. Window Top  Surrounding Detail  65. Window Sides  65. Window Sides  66. Window Sides  67. Signal Sales Sale	48		101 , 1 , 1 , 1 , 1 , 1 , 50 51	74.		03
51. Exterior Walls - Metal, Glass  Glass  Gard 5  52. Exterior Sheathing  53. Wall Design  54. Roof Shape  55. Roof Material  55. Roof Material  56. Chimneys  57. Chimney Material  58. Dormer Shape  59. Roof Trim - Gable End  60. Roof Trim - Special Features  62. Window Doening Shape  63. Window Opening Shape  64. Window Top  Surrounding Detail  65. Window Sides  Card 5  78. Main Doorway  Transom Panels  78. Main Doorway  Transom Panels  79A. Main Door Type  65. Main Door Type  66. Mindow Sides  79A. Main Door Type  67B. Main Door Material  67B. Ma	49	. Exterior Walls - Coursing	52 53, 1 54 55, 56 57, 58 59	75.		0.3
Glass  Card 5  52. Exterior Sheathing  52. Exterior Sheathing  53. Wall Design  63. Wall Design  64. Roof Shape  Card 5  65. Roof Material  Card 5  65. Roof Material  Card 6  Chimneys  65. Chimneys  66. Chimneys  67. Chimney Material  Card 7  78. Main Doorway  Transom Panels  78. Main Door Type  Card 7  79. Main Door Material  Rea 8  80. Main Door Material  Card 8  Surrounding Detail  Card 6  Card 7  Ca			60 61, 62 63, 64 65, 66 67	76.	Main Doorway Type	63
52. Exterior Sheathing  10 11		Glass	<b>-</b> 1	77.	•	<u>مِيلِي</u>
54. Roof Shape    1	52	2. Exterior Sheathing	10 11, 12 13, 14 15, 16 17	78.	Main Doorway	
55. Roof Material  12. 12. 13. 13. 30. 37, 13. 30. 37, 13. 30. 39, 14. 40. 41  56. Chimneys  57. Chimney Material  58. Dormer Shape  59. Roof Trim - Eaves  60. Roof Trim - Gable End  61. Roof Trim - Special Features  62. Window Location  63. Window Opening Shape  64. Window Top Surrounding Detail  65. Window Sides  66. Window Sides  66. Window Sides  67. Chimney Material  67. Chimney Material  68. Main Door Material  69. Main Door Material  69. Main Door Material  69. Main Door Glazing  69. Main Door Glazing  69. Stairs, Location and Design  69. Stairs, Shape  61. Main Door Glazing  69. Stairs, Location and Design  69. Stairs, Shape  60. Roof Trim - Special Features  61. Roof Trim - Special Features  62. Window Location  63. Window Opening Shape  64. Window Top Surrounding Detail  65. Window Sides  66. Window Sides  67. Property Features  68. Ornamentation  69. Property Features  69. Property Features	53	3. Wall Design	$07_{18}$ , $2021$ , $2223$ , $2425$		Transom Panels	
56. Chimneys  57. Chimney Material  58. Dormer Shape  59. Roof Trim - Eaves  60. Roof Trim - Gable End  61. Roof Trim - Special Features  62. Window Dening Shape  63. Window Top Surrounding Detail  65. Window Sides  66. Window Sides  66. Window Bittom  67. Chimney Material  68. Main Door Material  68. Main Door Glazing  89. Main Door Glazing  81. Main Door Glazing  82. Stairs, Location and Design  70. 71.  83. Stairs, Shape  84. Main Porch  85. Porch Supports  86. Porch Supports  86. Porch Supports  87. Porch Height  88. Additional Building Features  88. Additional Building Features  89. Ornamentation  80. Main Door Material  81. Main Door Glazing  82. Stairs, Location and Design  70. 71.  81. Main Door Glazing  81. Main Door Glazing  82. Stairs, Location and Design  70. 71.  83. Stairs, Shape  84. Main Porch  85. Porch Supports  86. Porch Supports  86. Porch Supports  87. Porch Height  88. Additional Building Features  88. Additional Building Features  89. Ornamentation  80. Property Features  80. Porch Height  80. Porch Height  81. Main Door Material  82. Stairs, Location and Design  70. 71.  81. Main Door Glazing  82. Stairs, Location and Design  83. Stairs, Shape  84. Main Porch  85. Porch Supports  86. Porch Supports  87. Porch Height  88. Additional Building  88. Additional Building  88. Additional Building  88. Porch Height  89. Ornamentation  80. Porch Height  80. Porch Height  80. Porch Height  81. Main Porch  82. Stairs, Location and Design  70. 71.  81. Main Porch  82. Stairs, Location and Design  70. 71.  83. Stairs, Charles  84. Main Porch  85. Porch Supports  86. Porch Supports  87. Porch Height  88. Additional Building  88. Additional Building  89. Ornamentation  80. Porch Height  80. Porch Height  81. Main Porch  82. Virgin Tornamentation  84. Main Porch  85. Porch Supports  86. Window S	54	1. Roof Shape	05 , 42 , , , , , , , , , , , , , , , , ,	79A	. Main Door Type	
57. Chimney Material  1. Ad 45, 46 47, 48 49, 50 51  1. Stairs, Location and Design  1. Stairs, Shape  2. Stairs, Shape  3. Stairs Shape  3. Stairs Shape  3. Stairs Shape  3. Stairshape  3. Stairshape  3. Stairshape  4. Main Porch  5. Stairshape	5	5. Roof Material	0 8, $ 36 37$ , $ 38 39$ , $ 40 41$	79B.	Main Door Type	52 53, 54 55, 56 57, 58 59
58. Dormer Shape  59. Roof Trim - Eaves  60. Roof Trim - Gable End  61. Roof Trim - Special Features  62. Window Location  63. Window Opening Shape  64. Window Top Surrounding Detail  65. Window Sides  66. Window Sides  67. Surrounding Detail  66. Window Batter Surrounding Detail  67. Stairs, Location and Design  70. 71  82. Stairs, Location and Design  70. 71  83. Stairs, Shape  84. Main Porch  85. Porch Supports  86. Porch Supports  86. Porch Supports  87. Porch Height  88. Additional Building Features  88. Additional Building Features  89. Ornamentation  89. Ornamentation  89. Property Features  89. Property Features	50	6. Chimneys	<u>OH</u>	80.	Main Door Material	03, 62 63, 64 65, 66 67
58. Dormer Shape  59. Roof Trim - Eaves  60. Roof Trim - Gable End  61. Roof Trim - Special Features  62. Window Location  63. Window Opening Shape  64. Window Top Surrounding Detail  65. Window Sides  65. Window Sides  66. Window Sides  67. Porch Height  87. Porch Height  88. Additional Building Features  89. Ornamentation  89. Ornamentation  80. Property Features	5	7. Chimney Material	04, 45, 46 47, 48 49, 50 51	81.		68 69
83. Stairs, Shape  60. Roof Trim - Gable End 61. Roof Trim - Special Features  62. Window Location  63. Window Opening Shape 64. Window Top Surrounding Detail  65. Window Sides  65. Window Sides  66. Window Sides  67. Property Features  87. Property Features  88. Additional Building Features  89. Ornamentation  80. Property Features	5	8. Dormer Shape	$\begin{array}{c c} & & & \\ \hline 0 & & & \\ \hline 52 & 53 \\ \hline \end{array}, \begin{array}{c c} & & \\ \hline 54 & 55 \\ \hline \end{array}, \begin{array}{c c} & & \\ \hline 56 & 57 \\ \hline \end{array}, \begin{array}{c c} & & \\ \hline 58 & 59 \\ \hline \end{array}$		Design	01
61. Roof Trim - Special Features  62. Window Location  63. Window Opening Shape  64. Window Top Surrounding Detail  65. Window Sides  66. Window Sides  67. Porch Supports Material  86. Porch Supports Material  87. Porch Height  88. Additional Building Features  88. Additional Building Features  89. Ornamentation  89. Ornamentation  89. Property Features  89. Property Features	5	9. Roof Trim - Eaves	0H 60 61			011
61. Roof Trim - Special Features  62. Window Location  63. Window Opening Shape  64. Window Top Surrounding Detail  65. Window Sides  66. Window Sides  Surrounding Detail  66. Window Bottom  Surrounding Detail  67. Porch Supports  Material  87. Porch Height  88. Additional Building Features  88. Additional Building Features  89. Ornamentation  90. Property Features	_		062 63 , 64 65 , 66 67 , 68 69	84.	Main Porch	12 13
62. Window Location  63. Window Opening Shape  64. Window Top Surrounding Detail  65. Window Sides  65. Window Sides  66. Window Bottom  Card 6  REF: Card 6  Ref	6			85.	• •	14 15
64. Window Top Surrounding Detail  65. Window Sides  Card 6  REF. E. Sverko March 22, 1999  Surrounding Detail	e	32. Window Location	0H 72 73	86.		$0_{11}$ , $1_{18}$ , $0_{20}$ , $0_{21}$ , $0_{22}$
Surrounding Detail  Surrounding Detail  Features  Features  89. Ornamentation  Card 6 Surrounding Detail  Card 6 Nindow Bottom  REF. E. Sverko March 22, 1999  Surrounding Detail  Surrounding Detail  Surrounding Detail  Surrounding Detail	6	33, Window Opening Shape	03	87.	Porch Height	1011
Card 6 REF E Sverko March 22, 1999 90. Property Features	(		<u>03</u> 1	88.		01,,,,,,
Card 6 Surrounding Detail 78 79  66. Window Bottom  Surrounding Detail 90. Property Features  Surrounding Detail	(	65. Window Sides		89.	Ornamentation	06, 07, 03, 000
	Car	66. Window Bottom Verko	78 79 March 22, 1999 (0.17)	90.	Property Features	101 Ap N 449 23 469 47, 48 49

Mendean Beacon  Mickael Mar Donald  Note of Construction 1870   Factual V Estimated Unknown   Sulder   Unknown   Unk		Little Lake Rd.	
20. Form prepared by: Name Wickael MacDonald  20. Form prepared by: Name Warris Address RO Bod 922  City Menders Curtis Organization M. H. R.  THE FOLLOWING (21-26) ARE FOR STRUCTURES ONLY.  21. Date of Construction 1870 Factual V Estimated Unknown Builder Unknown Builder  22. Basic historic use of structure (see instructions): 5th - First used as a brack from 1870-1877 Them 9c - Herospaper Printing fricity  23. Basic present use of structure (see instructions): 9c Mensapaper Affice and Printing fricity  24. Is structure on original site? Yes No Unknown  25. Present Environment and Threat of Destruction (see instructions)		N	
Mickael MacDonald  20. Form prepared by: Name Nancy Curting Phone 937-8446 Organization M. H. R.  THE FOLLOWING (21-26) ARE FOR STRUCTURES ONLY.  21. Date of Construction 1870 Factual V Estimated Unknown Builder Unknown Builder  22. Basic historic use of structure (see instructions): 5th First used as a brank from 1870-1877 Them 9c-Newspaper Printing facility  23. Basic present use of structure (see instructions): 9c. Newspaper Aristing facility  24. Is structure on original site? Yes No Unknown  25. Present Environment and Threat of Destruction (see instructions)	30	Mendacina Beacon	
Mickael MacDonald  On Form prepared by: Name Mancy Curtis Address P.O. Box 922  City Menderana Phone 937 - 8446 Organization M. H. N.  THE FOLLOWING (21-26) ARE FOR STRUCTURES ONLY.  21. Date of Construction 1870 Factual Estimated Unknown Unknown Builder Unknown Builder  22. Basic historic use of structure (see instructions): 5 k - First used as a bank from 1870 - 1871 ham 9c - Herrogopher printing facility  23. Basic present use of structure (see instructions): 9c Newspaper printing facility  24. Is structure on original site? Yes No Unknown  25. Present Environment and Threat of Destruction (see instructions)	Kast		LOYO.
THE FOLLOWING (21-26) ARE FOR STRUCTURES ONLY.  21. Date of Construction 1870 Factual V Estimated Unknown Unknown Unknown Builder  22. Basic historic use of structure (see instructions): 5 k - First used as a brack from 1870 - 1877 Them 9c - Hemaps per printing facility  23. Basic present use of structure (see instructions): 9c Memaps per affect, and printing facility  24. Is structure on original site? Yes No Unknown  25. Present Environment and Threat of Destruction (see instructions)		Uklah St.	
THE FOLLOWING (21-26) ARE FOR STRUCTURES ONLY.  21. Date of Construction 1870 Factual V Estimated Unknown Unknown Builder Unknown Unknown Builder Unknown  22. Basic historic use of structure (see instructions): 5k - First used as a bank from 1870 - 1877 Then 9c - Henspaper printing facility  23. Basic present use of structure (see instructions): 9c Menspaper affect, and printing facility  24. Is structure on original site? Yes V No Unknown  25. Present Environment and Threat of Destruction (see instructions)		Minkoul Ma Donald	
THE FOLLOWING (21-26) ARE FOR STRUCTURES ONLY.  21. Date of Construction 1870 Factual V Estimated Unknown Unknown Unknown V Builder Unknown  22. Basic historic use of structure (see instructions): 5k - First used as a break    1870 - 1877   Ihan 9c - Hensepher printing, facility   23. Basic present use of structure (see instructions): 9c Newspaper of the printing facility  24. Is structure on original site? Yes No Unknown  25. Present Environment and Threat of Destruction (see instructions)	20. Form prepar City] Mana	d by: Name Noncy Curtis Address P.O. Box Service Phone 937 - 8440 Organization M. H. R.	722
22. Basic historic use of structure (see instructions): 5 k - First used as a basic from 1870-1877   Then 9c-Neuropean printing, firstly  23. Basic present use of structure (see instructions): 9c Neuropean affice, and printing facility  24. Is structure on original site? Yes No Unknown  25. Present Environment and Threat of Destruction (see instructions)	. •		
23. Basic present use of structure (see instructions): 9c Menagement affice, and  24. Is structure on original site? Yes No Unknown  25. Present Environment and Threat of Destruction (see instructions)	Architect	Unknown Builder	Unknown
24. Is structure on original site? Yes No Unknown  25. Present Environment and Threat of Destruction (see instructions)	22. Basic histori	use of structure (see instructions): 5 k - First used as a 870-1877 Than 9c-Newspaper printing	facility
25. Present Environment and Threat of Destruction (see instructions)	23. Basic presen	use of structure (see instructions): 9c Menspaper of	lice, and
25. Present Environment and Threat of Destruction (see instructions)	24. Is structure	on original site? Yes No Unknown	•
Secure V Threatened Unknown	25. Present Env	Threatened Unknown	

# tor

trunk from a cab, there might have been some suspense. But we are sure that Candida will not abandon her comfortably upholstered pedestal.

Val Beaumont MENDOCINO

Reading the "Critic's Box" review of "Candida" in the Beacon of 6 October I was amazed to discover that the play starred a Victorian set, lace curtains and an Oliver typewriter c. 1900.

Perhaps it is normal for a Box to respond affirmatively to inanimate objects, but be that as it may, the Box certainly saw fit to give almost every one of the live players a nearly terminal haircut.

It seems to me that an encouraging word should be said about these live Little People behind and on the fringe of the production.

First, George Bernard Shaw (the writer): True, he wrote words and lots of them. The Box suggests that Bob Avery as Morell should not have said them. But it would be odd indeed if Avery did not say them. Consider, what would the set, the curtains and the typewriter have done with naught but a profound silence?

It is true that saying a lot of words on stage is, at best, a difficult matter—even if hey are written on your cuff. Avery's courage is prodicious. And you could hear

every one of those words.

Another Little Person, supporting player Sandra Hahn as Candida, did just fine. (I hate to agree with the Box on this but fair is fair.) She lent enormous help to the set and the curtains, moving effectively and graciously in and out. She had little to do with the typewriter, however. This is not to be construed as criticism: The typewriter was none of her business.

Tonna Kutner functioned as two Little People: She designed the handsome costumes and saw to their execution on a minimal budget. (The Box did not see fit to credit this.) She played Morell's secretary, Prossie, as well. The Box mentioned that she needed to "develop spacing." I take this to be a complaint about her typing.

Why Kutner, an otherwise excellent actress, acting excellently, should be faulted for inadequate clerical skills escapes me. Her action upon the 1900 Oliver struck me as most creative, although it may be just as well that the audience was not required to read the typescript.

Bit player Bob Cohen as Marchbanks (apparently perceived by the Box as some sort of turkey) "roasted in his love for Candida" with high energy and intelligence it seemed to me.

Little Burt Tepfer played with like wit, and seemed to be able to move all his joints, although the Box implied that he may be made of wood.

Then there was Candida's Dad, Warren Peters (the little Dicken!) playing

robustly and delightfully as though he were a real part of the cast and not an escapee from the Pickwick Papers.

Even the star of the production, the set, well known for its self-importance, paid tribute to one of the Little People, albeit reluctantly. It was heard to mutter, "I owe most of my considerable success to my designer, Matthew Roland."

The lace curtains blushingly admitted to be being contemporary Sears, but the typewriter proudly proclaimed its authenticity. The clatter of its keys and its resounding bell substantiates this. These, among many other items, were rounded up by Little Person Margo Farrar as stage manager.

Probably the Tiniest Person of all, director Don Murray, had little to do but still deserves applause. His only chore (which he performed skillfully) was to put together an enormously complex play, make sure that these complexities were both intelligible and entertaining, and to keep an eye out to see that the bit players moved around the set without colliding. Even the set admitted, "At least they didn't knock into me."

Finally, there is Wee MPAC (Mendocino Performing Arts Company) which is behind this production, as, indeed, it has been behind a continuous series of live performances. MPAC is a non-profit organization that must be either mad or dedicated to go on like this.

Well, there's always television, Box. And good luck with that!

Fran Moyer MENDOCINO

Since the Mendocino Beacon was actually the third newspaper to be published in Mendocino, perhaps its centennial should not go by without a mention of how the Beacon came to be, at least as August Heeser explained it to me.

Mat Lynch had started the Mendocino Dispatch at Mendocino in the middle 1860's. In the early seventies, Lynch decided that there was little or no future in Mendocino, but there would be a future in Ukiah, so he moved the Dispatch there in 1873.

This left Mendocino (and the coast) without the sure sign of an up and coming community, which upset the local businessmen. William Heeser was concerned enough to back James Galvin financially in his proposal to start a new paper, and Galvin launched the West Coast Star early in 1874.

The Star had a successful start, but as time went on, the business went down hill, and Galvin finally failed in the spring of 1877 and the paper was discontinued. This not only left Mendocino again without a newspaper, but also left William Heeser with nothing to show for his investment but a set of printing equipment.

The only way to salvage his investment was to start another newspaper, something which he believed the community required, and this he arranged to do.

To manage the business for him, he brought in Meacham from somewhere below. This did not work out satisfactorily, so Meacham eventually left, and from then on William Heeser assumed full responsibility for the Beacon.

Incidentally, August Heeser took pleasure in the fact that he was six months older than the Beacon.

Richard H. Tooker SAN FRANCISCO.

COPY OF LETTER TO Mendocino County Board of Supervisors:

As a San Francisco resident and loving, appreciative visitor to the town of Mendocino during the past 10 years, I now feel compelled to write this letter.

It has festered in my mind for over a year, and the recent issue of street vendors in Mendocino Village has provided the "final straw" that provokes action.

This is a letter of concern for the quality of the historical, cultural, and physical life

Continued to page 5

## NOYO REALTY

1080 South Main Ft. Bragg 964-5069 WINN BAUMGARTNER [Broker]

NEW HEXAGON 3 bedroom, 2 bath house under construction. Just off Little Lake Rd. only ¼ mi. from school in Mendocino. Beautiful wooded 3½ acres. With a 10 gal. per minute well.

**\*\*\*\*\*\*** 

REF: E. Sverko March 22, 1999

11. 13209 Le

EXOLATEDIE/ACCOUNT 

COAST PAPER FOR COAST PEOPLE SINCE 1877 PUBLISHED WEDNESDAY — FRIDAY

Vol. C No. XXXXVII

Na.

15 Cents

8 2 0 a 8

Wednesday, January 12, 1977

California

Mendocino, Mendocino County,

The vault, a main attrac-tion to visitors of the build-ing, is 18 inches thick on four

Inncinati

Heeser moved his store in, along with the Bank of Mendocino. At one point

The bricks are soft, fired in a regular fire, Quattrocchi says. They are stuck together with lime rather than with easement only until June 1, 1977.

We think

MENDOCINO—"It's lasted 105 years. I'd like to see it last another 105 years," owner Biage Quattrocchi says of the Beacon Building

we for

구 B I

Quattrocchi recently don-ared the facade of the landmark building to Mendo-cino Historical Research,

5 5 4 5 5 5

on Ukiah Street.

cino Historicai ad Inc., in perpetuity.

MENDOCINO

iny

other people in town would like to take advantage of the grant facied easement." she said. MHR thinks a great many buildings in the historic district might be eligible. "It can be any commercial facied, that is historically authentic." Stebbins said.
Though the Beacon Build.

ing face has been altered, it is only because of repairs, she said. corner of Heeser and Main burned in 1870, MHR be-William Heeser had it built in 1872 after his general merchandise store on the way it is."

"It has it's own kind of beauty. It's not beautiful in the sense of the ginger-beaut and that kind of thing, but I think, it is, a very beautiful building.

"I like its somewhat nunsual shape. And it's a very well-built old building too, well-built old building too, built of virgin redwood, with large timbers and beauts 18 it to 24 inches wide which you can't get todoy."

"No matter what happens, we know it will always be here," he said last week. The federal Tax Reform Act of 1976 allows owners of commercial historic build-

Big ing it.

MHR is willing to accept other easements in town, president Beth Stebbins said

commercial historic buildnings, including rentals, to
make a one-time charitable
income tax deduction on a
grant facacle essement.
Quatrocchi is the first in
town, and one of the few in ago and I thought, 'What a neat way to help me and to help the building stay the northern California, to take advantage of the tax break.
"I learned about it (the

an

has in a

The grant means Beacon Building owners cannot do anything to the face of the building without approval of iday. The law requires a 30-year

However appraisers are not experienced in this type of evaluation, she warned.
As the law now stands, it is possible to make such an ninimum easement. Each with the help of appraisers, would have to decide on the ralue of the facade, she said.

Tax Reform Act) about a year

ical in a

sides, with an air space in between layers for fireproof-"I can't believe how

The beautifully decorated ult door was made in

inncinati and probably rought around the Horn, he exposed brick MOU

interior, Quaturocassandblasted to expose those bricks, which were made wilding on the east side where the brick vault is.
In his remodeling of the nterior, Quattrocchi has were two banks in the

ever since.

Last fall the newspaper office moved from the center section to the west side. Gallery Mendocino recently occupied the east side of the Quattrocchi is now at work cino's third newspaper.

There had been the West
Coast Star, with an office

possibly on Main Street, published in 1871. Some time later it moved to Uklah.

And the Independent Dispatch was published in 1874 through part of 1877 in a building (which later burned down) one door west of the Masonic Hall.

on the center section, which will become his American antique shop. He hopes to be ready to open near the end of

Heeser went on to start up wspapers in Fort Bragg, newspapers in Fort Bragg, Point Arena, Westport and Kibesillah (a once-thriving town north of Ten-Mile

February.
A professional office space will be available for rent upstairs.

Since Mendocino had the best print shop, Heeser's papers were printed in the

safe is still in use in the Mendocino Coast Beacon of fice on the west side of the Beacon Building.

The building remained in newspaper sublishing, Heeser also was gent for Wells Fargo, which Aside from

bought it from Francis A. Nichols, former Beacon pubthe Heeser family until June when Quattrocchi

Quattrocchi and his wife Bonney and son Mark have been carefully restoring and remodeling the structure

In the event MHR dissolves, Quatroceli's easement will be transferred to the National Trust for Historic Preservation. The one-time charitable deduction does not apply to property

cure it would be," Quattroc-chi wonders. "The bricks were so soft somebody prob-ably could get in with a small

lery" on the east side of the Beacon Building. In October 1877 Heeser now can be seen from and Lee Burleson's

In October 1877 Heeser and W. H. Meacham estab-lished the Mendocino Bea-con. Heeser became sole proprietor a year later. The Beacon was Mendo-

locally by one of several brickmakers then in the area.

the the son

REF: E. Sverko March 22, 1999

president bem occooms said Friday.

grant facade easement.
Quattrocchi is the first in town and one of the few in northern California, to take advantage of the tax break. make a one-time charitable income tax deduction on a

# # # #

5 S

S. rty ynge

The law requires a 30-year minimum easement. Each individual making the grant

with the help of appraisers, would have to decide on the value of the facade, she said. However appraisers are not experienced in this type of evaluation, she warned. As the law now stands, it is possible to make such an

Heeser moved his store in, along with the Bank of Mendocino. At one point there were two banks in the In his remodeling of the interior, Quattrocchi has sandhasted to expose those bricks, which were made locally by one of several brickmakers then in the area. building on the east side where the brick vault is.

The exposed brick vault wall now can be seen from Don and Lee Burleson's relocated "Mendocino Gallery" on the east side of the Beacon Building.

In October 1877 Heeser and W. H. Meacham estab-lished the Mendocino Bea-con. Heeser became sole

proprietor a year later. The Beacon was Mendo-

A side from newspaper publishing, Heser also was agent for Wells Fargo, which transported passengers and freight. The old Wells Fargo safe is still in use in the Mendocino Coast Bacon of fice on the west side of the Beacon Building. The building remained in the Heeser family until June 1976, when Quattrocchi bought it from Francis A. Nichols, former Beacon publisher.

Quattrocchi and his wife Bonney and son Mark have been carefully restoring and remodeling the structure

in property for conservation purposes.

Amortization of Rehabili-

tation Expenditures. A tax-payer may amortize over a 60-month period any capital expenditure made in a certified rehabilitation of a certi-fied historic structure, in lieu of depreciation deductions otherwise allowed.

mercial properties because of substantial tax savings in a The effect of this section is To take advantage of this to encourage owners to re-habilitate their historic comoccur before June 15, 198

Previously, an owner was required to spread tax deduc-tions over the life of the short period of time.

molition. An owner Cont. to Page 2

According to MHR,

O'Donell also put up the decorated date in the gable made from the headboard of a bedstead he found.

solves, Quattrocchi's ease-ment will be transferred to disic Preservation. The one-time charitable deduction does not apply to property the National Trust for Histor-ic Preservation. The onethe event MHR 5

nel was hired to cover it with horizontal boards because the old ones leaked. building once had a vertical board front, but Jim O'Don-

for Preservation Tax Incentive

MENDOCINO—The federal Tax Reform Act of 1976. signed into law last October, provides a number of tax incentives to encourage pre-servation of historic struc-

It also changes provisions in the income tax code that have worked against preser-

ciated (residential property if it is rented) listed in the National Register, or located in an historic district such as Mendocino. The law defines certified which have commercial characteristics that can be deprehistoric structures as

zation of rehabilitation costs, demolition, depreciation of improvements, substantially rehabilitated property and rehabilitated property and transfers of partial interests The law addresses amorti-

[Coast Beacon Photo]

from federal income taxes. "Nobody makes any money on these old buildings," (paintocreft sadd last week, So when he learned of the new law, he thought it was a neat way to help the business person as well as preserve an historic atracture. Targanes about it (und a part a per a per

1

2 4 .E S

8 2 8

면명

BEACON FACE DONATED—Blage and Bonney Quattrochil, owners of the indunant Beacon Building on Ultah Street, Mendocine, hope if's around for another 165 years. As a good first step, they recently donated the facade to Mendocine Historical Research, Inc. New federal law allows grant facade easements on historic commercial property to be deducted 하하다 9 5

ТО	FROM
DALPHINA D. HERVILLA	MENDOCINO HISTORICAL REVIEW BOARD P. 0. Box 744
● P. O. Box 1261	Mendocino, California 95460
● Mendocino, Ca 95460 937-5564	APPL.# _85-03
	Date: <u>1 / 7 / 85</u>
AF# 119-233-04 Street No. 45064	Ukiah St. (Beacon bldg)
REQUEST: SIGN: 6" x 30" redwood	"DALPHINA'S"
BOARD ACTION 1/7/85: MOTION, Jor	es/0'Brien and unanimously carried
to continue to Feb. 4, 1985 when	hopefully the applicant can be
here to answerquestions as to why	the signs are necessary.
	·
Approved by:	
	chairman

TO Dolores Spath	FROM MENDOCINO HISTORIÇAL REVIEW BOARD
P. O. Box 57	P. O. Box 744 Mendocino, California 95460
● Mendocio, Ca 95460 937-1234	APPL.# <u>85-02</u> Date: <u>1 / 7 / 85</u>
AF# 119-233-04 Street No. 45062 Ukis	h (Beacon bldg)
REQUEST: SIGN: 6" x 30" redwood '	PANACHE"
BOARD ACTION 1/7/85: MOTION, Jones/0	Brien and unanimously carried
to continue to Feb. 4, 1985 when hopes	ully the applicant can be here
to answer questions as to why the sign	s are necessary.
	;
Approved by:	chairman

DALPHINA D. HERVILLA	FROM MENDOCINO HISTORICAL REVIEW BOARD P. 0. Box 744
P. 0. Box 1261  Mendocino, Ca 95460 937-5564	Mendocino, California 95460 / APPL.# <b>85-03</b> Date: 1 / 7 / 85
AF# 119-233-04 Street No. 45064 Ukis	ah St. (Beacon bldg)
REQUEST: SIGN: 6" x 30" redwood "I	
BOARD ACTION 1/7/85: MOTION, Jones/O to continue to Feb. 4, 1985 when hope here to answerquestions as to why the	fully the applicant can be
2/4/85 O'Brien/Canclini to approve	Said signs being beginely.
directory type will not detr	act from the building or other
buildings in the district.	
Approved by:	leaner I freels chairman

то Dolores Spath	FROM MENDOCINO HISTORICAL REVIEW BOARD
P. 0. Box 57	P. 0. Box 744  Mendocino, California 95460
Mendocho, Ca 95460 937-1234	APPL.# 85-02 Date: 1/7/85
AF# <b>119-233-04</b> Street No. 45062 Ukia	ah (Beacon bldg)
REQUEST: SIGN: 6" x 30" redwood '	'PANACHE"
BOARD ACTION 1/7/85: MOTION, Jones/0	Brien and unanimously carried
to continue to Feb. 4, 1985 when hopes	fully the applicant can be here
to answer questions as to why the sign	gs are necessary.
2/4/85 0'Brien/Canclini, to approve	e, said signs being basically
directory type will not deta	ract from the building or other
buildings in the district.	Carried 5-0.
Approved by:	leaner F. Lucilo chairman
	The second section of the second second section is the second second section of the second section is the second section of the second section

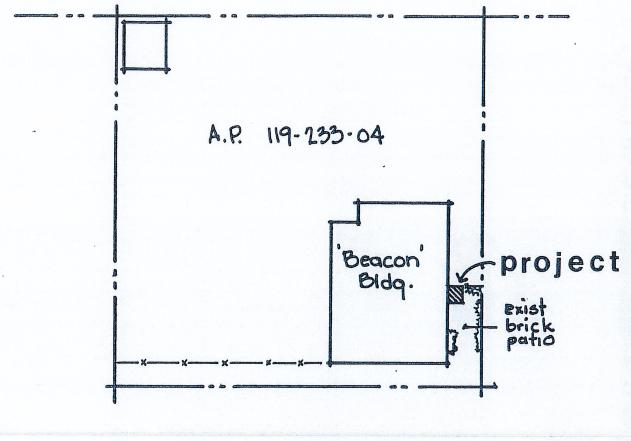
proposed
foyer addition
for
gallery mendocino

beacon building mendocino, california

REF: E. Sverko March 22, 1999

APN 119-233-09

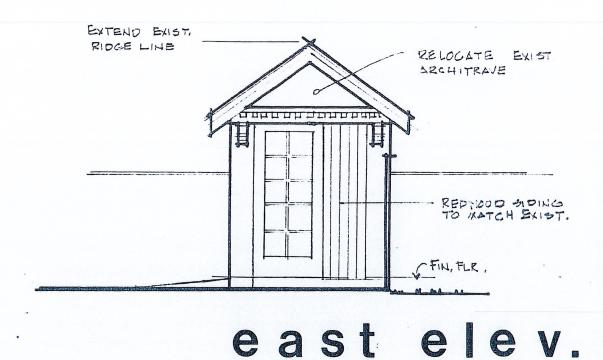
481-46

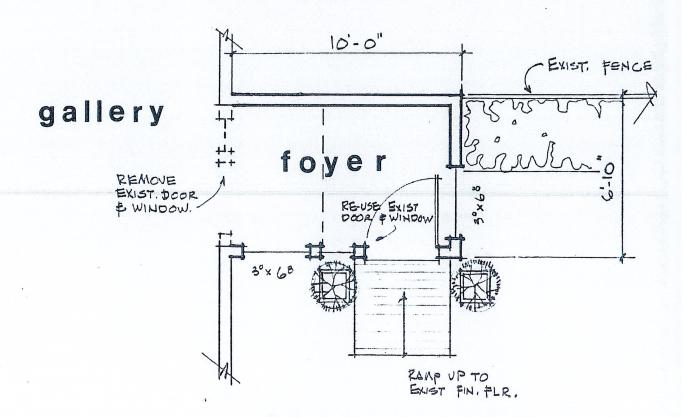


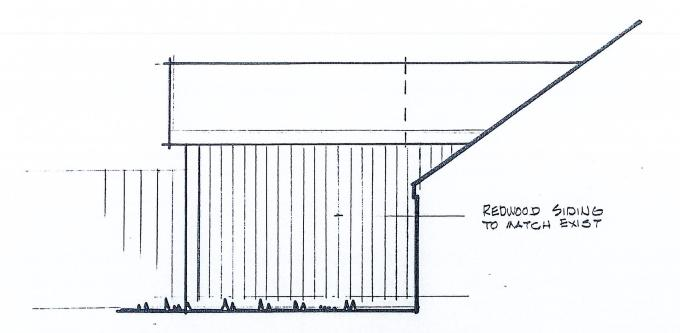
Ukiah ST.



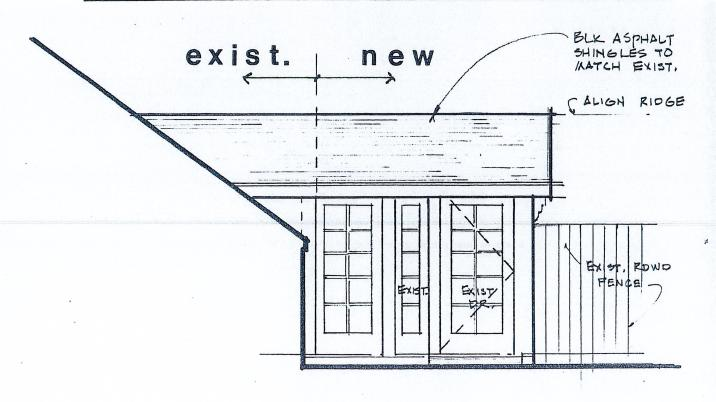
plot plan







### north elev.

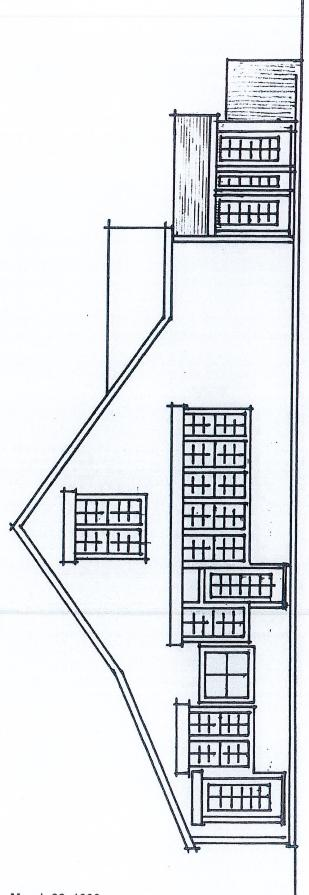


south elev.

REF: E. Sverko March 22, 1999

APN 119-233-09

# 6 N D



REF: E. Sverko March 22, 1999

APN 119-233-09

PAGE B 22 33 -0

THE MENDOCINO COAST BEACON, Wednesday, July 21, 197

# WE DRILL WELLS

Kelly Pump & Drilling 18779 N. Hwy. 1 Box 272— Fort Braga

Call Now For FREE Estimates- 964-9326

SUMMER SPECIAL



In the months of June & July,
sign up to drill a well & we'll
give you '% off any pump & tank.
Look into our Goulds submersables
and well-x-trol tanks.

Both guaranteed for 5 years.
Between Kelly Pump & Drilling &
Goulds water systems, we can
solve your water needs.

PUBLIC NOTICE

FICTITIOUS BUSINESS
NAME STATEMENT
ENDORSED-FILED
JUN 28 1976
VIOLA N. RICHARDSON

VIOLA N. RICHARDSON COUNTY CLERK

The following persons are doing business as:

UKIAH GENERAL HOSPITAL 1120 South Dora Street

Ukiah, California 95482

1. Ukiah Hospital Corporation
a California corporation

This business is conducted by a corporation.

s-Charles L. Kown Charles L. Kown, Secretary. This statement was filed with the County Clerk of Mendocino County on June 28, 1976. FILE NO. 76-U-6

CERTIFICATION
I hereby certify that the foregoing is a correct copy of the

original on file in my office, Viola N. Richardson, County Clerk Expires 12/31/1981 7-21, 28, 8-4, 11, 1976

The average American henlays 217 eggs a year versus 203 for the average British hen! PUBLIC NOTICE

ENDORSED-FILED
JUL 7 1976
VIOLA RICHARDSON
COUNTY CLERK
FICTICIOUS BUSINESS
NAME STATEMENT

File No. 76-M-18 Filing Fee-\$10.00

The following persons are doing business as:

MENDOCINO ANTIQUES at Mendocino Beacon Building, Mendocino, Calif. 95460. 1. BIAGE QUATTROCCHI

E. BIAGE QUATTRUCCH Gordon Lane, Star Rt. Mendocino, Calif. 95460.

2. JUNE T. QUATTROCCHI

This business is conducted by an individual/husband & wife.

s-Biage Quattrocchi
This statement was filed with
the County Clerk of Mendocino
County on date indicated by file
stamp above.

CERTIFICATION
I hereby certify that the foregoing is a correct copy of the original on file in my office.

VIOLA RICHARDSON County Clerk 7-14, 21, 28, 8-4, 1976

ed civil Wed-7)

ıydn

# THE CALLERY BOOKSHOP 1971 CALENDARS

"Wild Fowl Portfolio"
By Rosemary Allen
Anglund Date Book
By Joan Walsh
Peanuts • UNICEF
Sierra Club - and More

Books - Art Supplies Stationery - Gallery Greeting Cards

319 Kasten Street Mendocino



ART DIRECTORS

ADVERTISING AGENCIES

Available for your use: Fabulous wood type of The Mendocino Beacon.

For details call our Curator\*, William Graubard, (707) 937-5874, or write:

THE MENDOCINO BEACON Mendocino, Calif. 95460

(\*also known as advertising manager)